Jurnal Ekonomi Modernisasi

http://ejournal.unikama.ac.id/index.php/JEKO



The Importance of Halal Product Label to Building Customer Trust

Emi Widya Yusuf *1, Rita Komaladewi², Yuyus Suryana Sudarma³

^{1,2,3}Department of Management and Business, Faculty of Economics and Business, University of Padjadjaran, Indonesia

Abstract

The survey, conducted by the Research Institute for Food, Drugs and Cosmetics –The Council of Indonesian Ulama (MUI) shows that there are still some consumers who pay less attention to the existence of the halal label on cosmetics products, whereas it indicates the halal status of a product. The better understanding of the religion makes Muslim consumers selective in choosing the product to be consumed. This study is aimed at determining the effect of the *halal* product label of Mustika Ratu cosmetic products on consumer trust in Bandung City. The research sample consists of 115 female Muslims in Bandung who actively use MustikaRatu cosmetic products. The sampling technique in this study is purposive sampling. The data collection was conducted using questionnaires. The data analysis in this research is descriptive and verification analysis using Partial Least Square (PLS) approach with Smart-PLS 3.0. The results of this study illustrate that the *halal* product label has a positive and significant effect on consumer trust. It is proven from the finding of this research that the existence of *halal* product label in green and round shape with the writings of *halal* in Arabic and the Council of Indonesian Ulama, attached to the packaging, affects customer trust.

Keywords: halal product label; consumer trust; cosmetic products

Permalink/DOI : https://doi.org/10.21067/jem.v15i1.2914

How to cite : Yusuf, E. W., Komaladewi, R., & Sudarma, Y. S. (2019). The Importance of

Halal Product Label to Building Customer Trust. Jurnal Ekonomi Modernisasi, 15

(1), 58–66.

Article info : Received: February 2019; Revised: June 2019; Accepted: July 2019

Correspondence*:

ISSN 0216-373X (print) ISSN 2502-4578 (online)

Introduction

development of technology indirectly affects the changes in lifestyle and needs of society, which become more diverse. One of the needs of women is a beauty product (cosmetics) to support their appearance. Indonesia has 760 cosmetic industries spread in various regions. According to the Chairperson of the Indonesian Cosmetics Company Association, in 2016, the main problem in the cosmetic market in Indonesia was the flourishing imported products, both illegal and legal. Imported cosmetic products have more demand than local products. The market share of the imported products in the Indonesian cosmetic market is more than 70%, while the national or local industry is 30% (Kemenperin.go.id, 2013). This phenomenon occurs because the consumers in Indonesia tend to prefer and consume products from abroad (Binus_University, 2016).

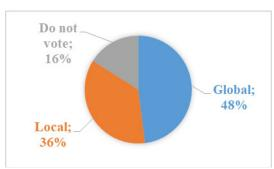


Figure 1. Preferences for Cosmetic Brand among Indonesian Consumers Source: databoks.katadata.co.id (2016)

Over time, some Indonesian women, especially Muslims ones, began to choose certain cosmetic products selectively. Today, there are many factors considered by Muslim women in choosing cosmetic products, among them, are the benefits and safety of the products. Indonesia is a Muslim majority country so that the security in this aspect is the 'halal-ness' of the product. Suadi (2016) quoted, Islamic laws clearly define what is lawful and unlawful. So, the halal aspect of a product is

something is critical because if it is declared halal, it is permitted and justified to be consumed and does not contain forbidden elements as stated in the Quran. The awareness of Muslim women about halal cosmetic products can be seen since the emergence of manufacturers of halal cosmetic products. This presence is beneficial for consumers who began selectively choosing the cosmetic product and gives more value to the producers so the public will trust their products. As the world largest Muslim country, the demand of Indonesian people for halal-labeled products is relatively high. However, in reality, consumer perceptions differ in products. cosmetic choosing consumers stated that the existence of the halal label in a product is vital, but some of them are not concerned with it.

This fact is found in a survey conducted by LPPOM MUI, showing that 47% of respondents consider the halal label as one of the aspects considered in buying a product. So, the results of this survey indicate that there are still some consumers who pay less attention to the existence of the halal label, stating the halal status of a product. This difference in perception can occur because of different belief about cosmetic products. In general, cosmetic users do not pay attention to the existence of halal label assuming that halal is only for something which is eaten (Vargas-Sanchéz & Perano, 2018). Even though cosmetics are not consumed like food, they will be absorbed by the body and enter the bloodstream (Okereke et al., 2015).

This research differs from other research since it utilizes the *halal* cosmetic product, whereas most of the previous research focused on *halal* food products. This research on the *halal* label in cosmetic products is conducted because currently, many female Muslims have more awareness about the importance of *halal* products as well as their raw materials.

Yusuf, Komaladewi & Sudama / The Importance of Halal Product Label

Based on these phenomena, it is then necessary to conduct research related to how *halal* product label can provide trust in consumers.

Halal Product Label

The label is a simple patch found on a product or an image that is part of the packaging (Kotler & Keller, 2012). The halal label is a label informing consumers that a product is genuinely guaranteed regarding its halal status, and its ingredients do not contain anything that is forbidden in sharia (Bulan, 2016). So, that product can be safely consumed. If a product does not include a halal label on its packaging, it is considered to have not received approval by the Council of Indonesian Ulama (MUI) as an authorized institution for determining the halal status of a product. Alternatively, it can be assumed that the halal status of that product is still in doubt. According to Government Regulation Number 69 of 1999 that there are four dimensions of halal label, namely, (1) picture, (2) writing, (3) combination of picture and writing, and (4) anything attached to the packaging. According to Luthfi & Salehudin (2011), using the Ajzen theory planned behavior, the same people may make a different when decision purchasing different products.

Amarul et al. (2019) maintained that products with the halal label are the essential attributes of customers, and business actors are mostly already aware about it. Sukesti & Mahdukh (2014) stated that halal label and personal religiosity affect customers when product purchase. Besides, Hasibuan et al. (2017) also reported that halal label and halal awareness affect consumer intention. Terano & Mohamed (2017) researched 207 Muslim respondents in Selangor, Malaysia. The results of their research showed that the halal logo on Japanese food products has a significant effect on purchase intention, mediated by consumer trust. Based on those previous

studies, it can be summed up that *halal* label affects repurchase intention.

Consumer Trust

Consumer trust is the knowledge by consumers and conclusions made about the object, attributes, and benefits of the product (Mowen & Minor, 2002). Trust is a personal or verbal statement describing a person's assessment of something (Schiffman & Kanuk, 2010). The three factors which can form a trust are ability, kindness, and integrity (Wong, 2017). Ability means the ability of sellers to provide, serve, and secure transactions from disruptions, where consumers get satisfaction and security in the transaction process. Kindness means the willingness of the sellers to provide the satisfaction that can benefit both parties where vendors are not only pursuing profits, but are giving attention to the realization of consumers' desires. Kindness can include attention, empathy, trust, and acceptance. Integrity is the sellers' habit of running their business like giving information and quality which can be trusted. Integrity can be loyalty, candor, and reliability.

Romle et al. (2016), in their study on 327 students of public universities in Malaysia, showed that trust significantly affects the intention of using halal products. Farhan cosmetic Andriansyah (2016) conducted a study on 234 students of the Indonesian Islamic University (UII), Sunan Kalijaga State Islamic University, Yogyakarta (UIN Yogyakarta) Muhammadiyah and University of Yogyakarta (UMY). Their findings showed a significant influence of trust on Muslim consumer awareness to consume halal foods. (Rezai et al., 2012), researching 600 Muslim respondents in Malaysia, showed that the presence of the halal logo influences consumer trust in food products. Based on the research results of Upamannyu et al.

Jurnal Ekonomi Modernisasi, 15(1) 2019, 58-66

studying the newspaper industry, customer trust was found to affect repurchase intention positively. Newspaper readers need trusted content so that they may repurchase the newspaper. Dhiranty et al. (2017) stated that several customers were still reluctant to do online shopping because they did not want to share privacy, such as credit card number. Mangkarto (2016) concluded in his study that halal label of the KFC brand makes customers in Manado trust this brand, so they did not hesitate to consume the products. Therefore, based on the previous studies outlined earlier, it can be concluded that halal label and halal certification may build the trust of customers, so they do not hesitate to purchase the products with this halal label. Hence, we hypothesize as follows:

H1: *Halal* product label (X) affects consumer trust (Y) in cosmetic products of Mustika Ratu in Bandung.

Research Method

The method used in this research is descriptive and verification method. The descriptive method aims to describe a situation, event, condition, and other activities. While the verification method

used is partial least squares (PLS), and this method aims to test a hypothesis of descriptive research through statistical calculations. So, the results obtained will indicate whether the hypothesis is accepted or rejected. In this study, the number of samples is 115 female Muslims. They were interviewed using questionnaires when they were purchasing Mustika Ratu products in Bandung. The first variable in this study is halal product label consisting of four dimensions, namely logo, writing, a combination of logo and writing, and the explanation on the packaging. While the second variable in this study is customer trust consisting of three dimensions, namely, ability, benevolence, and integrity. The sampling technique used in this study was purposive sampling.

Result and Discussions

Partial Least Square Analysis of *halal* Product Label (X) on Consumer Trust (Y).

The verification analysis in the partial least square includes the evaluation of the outer model and the evaluation of the inner model, processed using the SmartPLS 3.0 application.

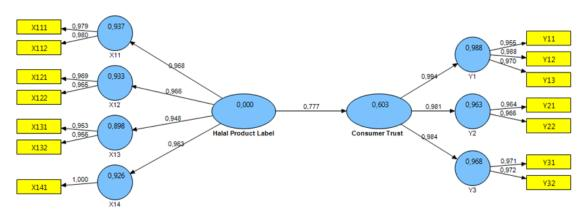


Figure 2. Path coefficient of the influence of halal product label (X) on consumer trust (Y)

Source: Outer results of Partial Least Square Output

Yusuf, Komaladewi & Sudama / The Importance of Halal Product Label

It is known that all the values of the loading factor are above 0.5. So, each dimension and indicator are declared valid to measure the variable of halal product label (X) and consumer trust (Y). In the variable of halal product label (X), image is the most valid dimension, explaining or representing the variable of the halal product label, and color (X12) is the most valid indicator explaining the dimension of the image, followed by the quality indicator (X11). The R2 value of 0.937 shows that the dimension of the image can explain the indicator with a percentage of 93.7%. Whereas in the variable consumer trust (Y), ability (Y1) is the most valid dimension to explain the variable of consumer trust. Consumer service (Y12) is the most valid indicator for describing the dimension of ability, followed by the indicator of transaction security (Y13) and product provision (Y11). The R² value of 0.988 shows that the dimension of ability can explain the indicators with a percentage of 98.8%.

The value of an original sample of 0.777 shows that the *halal* product label (X) has a positive effect on the consumer trust (Y) and the value of 0.603 shows that the contribution of the product label variable to consumer trust is 60.3%. While the remaining 39.7% is influenced by other factors outside this research. Subsequently, the outer model would be tested covering discriminant validity, the average variance extracted, composite reliability, and Cronbach alpha.

Discriminant Validity

Discriminant validity aims to test the validity of an indicator where the correlation between constructs and indicators must be higher than the correlation between indicators with other constructs.

Table 1. Discriminant Validity (Cross Loading)

	X1	X2	Х3	X4	Y1	Y2	Y3
X11	0.979	0.886	0.857	0.864	0.696	0.679	0.674
X12	0.980	0.947	0.855	0.871	0.815	0.776	0,786
X21	0.951	0.969	0.870	0.890	0.830	0.784	0.792
X22	0.857	0.965	0.775	0.878	0.782	0.738	0.782
X31	0.811	0.785	0.953	0.894	0.625	0.628	0.568
X32	0.857	0.840	0.956	0.896	0.647	0.637	0.591
X41	0.885	0.914	0.937	1,000	0.717	0.713	0.683
Y11	0.782	0.810	0.715	0.740	0.955	0.927	0.937
Y12	0.737	0.816	0.616	0.689	0.989	0.958	0.964
Y13	0.731	0.805	0.611	0.661	0.970	0.925	0,925
Y21	0.690	0.738	0.611	0.672	0.907	0.964	0.906
Y22	0.745	0.782	0.668	0.704	0.955	0.966	0.918
Y31	0.679	0.766	0.522	0.604	0.930	0.912	0.971
Y32	0.771	0.815	0.658	0.722	0.955	0.925	0.972

Source: Processed data (2018)

Jurnal Ekonomi Modernisasi, 15(1) 2019, 58-66

The cross-loading value in table 1 shows that if the correlation of each construct with the indicator is higher than the correlation of indicators with other constructs, the construct predicts the indicator in its block better than other indicators.

Average Variance Extracted, Composite Reliability and Cronbach Alpha

The test for average variance extracted, composite reliability, and Cronbach Alpha aims to test the reliability of a construct.

Table 2 shows that all constructs have a value of AVE of more than 0.5, indicating that all constructs have good reliability. Table 4 also shows that all constructs have a value of composite reliability of more than 0.7, showing that all constructs have good reliability. Also, the values of Cronbach

Alpha of all constructs are above 0.7, indicating that all constructs are reliable.

Based on figure 3, the value of the tstatistic of each indicator is significant in measuring the dimensions or variables of the halal product label and consumer trust because the values of t-statistics are larger than t-table (> 1.96). In the variable of halal product label (X), 'attached to the packaging' (X4) is the most significant dimension influencing the variable of the halal product label, and the product label location (X41) is the single indicator for measuring the dimension 'attached to the packaging'. This fact is supported by the fact that the location of the halal product label on the packaging of Mustika Ratu products is already right, i.e., at the front of the packaging. So, the consumers can easily find the halal label of Mustika Ratu products. This logo shows that the product uses halal and guaranteed ingredients.

Table 2. Average Variance Extracted, Composite Reliability and Cronbach Alpha

	Average Variance	Composite	Cronbach	
Variable	Extracted(AVE)	Reliability	Alpha	Conclusion
Halal Product Label (X)	0.917	0.987	0.985	Valid
Consumer Trust (Y)	0.872	0.980	0.975	Valid

Source: processed data (2018)

Evaluation of Inner Model

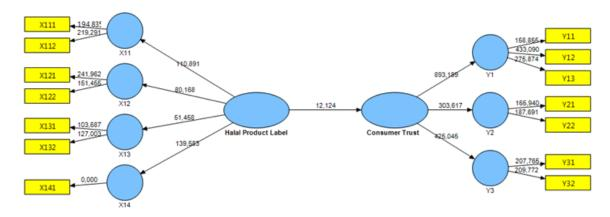


Figure 3. Value of t-statistics for the effect of *Halal* Product Label on Consumer Trust Source: The output results of the Inner Model in Partial Least Square

Hypothesis Testing

Table 3. Path Coefficients

Variable	t-statistics	t-table	Original Sample	r-squared	\mathbf{H}_0	Conclusion
Effect of <i>halal</i> Product Label (X) on Consumer Trust (Y)	12.124	1.96	0.777	0.603	rejected	Positive and significant

Source: Output results of Partial Least Square (2018)

Halal Product Label (X) has a positive and significant effect on consumer trust (Y) because the value of the t-statistic is higher than t-table 1.96, or 12.124> 1.96, resulting in rejecting H₀ and accepting H₁. The contribution of the halal product label on consumer trust is 0.603 or 60.3 %, so it can be concluded that the better the presence of *halal* product label is, the better the consumer trust in Mustika Ratu cosmetic products becomes. The results of this research are in line with some of the previous studies stating that the halal label significantly affects customer trust (Farhan & Andriansyah, 2016; Mangkarto, 2016; Rezai et al., 2012; Romle et al., 2016). The presence of halal product label makes the consumers feel peace and secure to use products, causing the consumer trust in Mustika Ratu cosmetic products increase.

The logo of the halal product represents the halal product itself because it has the largest loading factor (0.937). This score is larger than other dimensions, namely, writing, a combination of logo and writing, as well as the explanation on the packaging. It makes sense because the logo attached to the packaging on the front part is the most visible to the consumers. The green round shape of the halal label containing the writing of 'halal' in Arabic and the writing of 'The Council of Indonesian Ulama' attached on product packaging builds customer trust stating that the product is *halal* or permissible to consume. The variable of customer trust shows that the dimension of ability has a loading factor of 0.988, representing consumer trust more than the dimension of benevolence integrity. In this study, the contribution of the *halal* label on customer trust is substantial, 60.5%.

Conclusion

The conclusion can be drawn that the halal product label of Mustika Ratu products positively and significantly affects consumer trust. It means the respondents feel that the combination of image and writing on the halal product label is already under the stipulation of the Indonesian Ulama Council. The halal logo in green and round shape is found on some products Mustika Ratu. The color on the label is customized with the color of the product packaging such as the brown packaging of Bengkoang creamy mask. Also, there are writings of MUI and the word halal in Arabic and Latin letters. These appropriate images and writing make respondents understand that the Indonesian Ulama Council has approved Mustika Ratu products as they contain halal ingredients following sharia. The halal label can form consumer trust in Mustika Ratu products. The consumers also feel that the company gives proper attention to them during the service process by providing feedback or empathy for any complaints. The company ensures the availability of the customer service officers who can be contacted via telephone and email. Mustika Ratu should keep the halal label on its products because

according to our finding, *halal* label positively and significantly affects consumer trust, increasing consumer awareness to use *halal* products. The company also needs to maintain the *halal* ingredients of its products. Further research may add other independent variables and expand the research area to the outside of Bandung city because there is a possibility that the results may differ between respondents in Bandung and other cities.

References

- Amarul, A., Sukirno, S., & Kurnia, D. (2019). Understanding the Awareness of the Importance of Halal Labels to Business Actors Based on Range of Long Business Variations. *Business and Management Research*, 8(1), 17. https://doi.org/10.5430/bmr.v8n1p17
- Binus_University. (2016). Kecenderungan Masyarakat Indonesia Mengkonsumsi Produk Luar Negeri. Retrieved from https://sbm.binus.ac.id/2016/08/02/ kecenderungan-masyarakat-indonesiamengkonsumsi-produk-luar-negeri/
- Bulan, T. P. L. (2016). Pengaruh Labelisasi Halal terhadap Keputusan Pembelian Sosis di Kuala Simpang Kabupaten Aceh Tamiang. *Jurnal Manajemen Dan Keuangan*, 5(1), 431–439.
- Databoks.katadata.co.id. (2016). Konsumen Indonesia Lebih Suka Merek Kosmetik Global. Retrieved from https://databoks.katadata.co.id/datapublish/2016/11/17/konsumen-indonesia-lebih-suka-merek-kosmetik-global
- Dhiranty, A., Suharjo, B., & Suprayitno, G. (2017). An analysis on customer satisfaction, trust and loyalty toward online shop (a case study of tokopedia. com). *Indonesian Journal Of Business And Entrepreneurship (IJBE)*, 3(2), 102.
- Farhan, F., & Andriansyah, Y. (2016). Factors affecting Muslim students

- awareness of halal products in Yogyakarta, Indonesia. *International Review of Management and Marketing*, 6 (4S), 27–31.
- Hasibuan, H. A., Dharma, M., Putra, T., & Anggraini, F. (2017). The Effect of Halal Label, Halal Awareness and Brand Image on Consumer Intention to Buy. *International Journal for Innovative Research in Multidisciplinary*, 3(11), 140–147.
- Kemenperin.go.id. (2013). Industri Kosmetik Diprediksi Tumbuh 15%. Retrieved from http:// kemenperin.go.id/artikel/7297/ Industri-Kosmetik-Diprediksi-Tumbuh-15
- Kotler, P. T., & Keller, K. L. (2012).

 Marketing Management, 14th Edition.

 New Jersey: Prentice Hall.
- Luthfi, B. A., & Salehudin, I. (2011).

 Marketing impact of halal labeling toward Indonesian Muslim consumer's behavioral intention based on Ajzen's Planned Behavior Theory: Policy capturing studies on five different product categories.

 ASEAN Marketing Journal, 3(1).
- Mangkarto, M. (2016). Sertifikat halal dan pengaruhnya terhadap Kepercayaan Konsumen pada Restoran (Studi Kasus Restoran Kentucky Fried Chicken Cabang Manado). *Jurnal Ilmiah Al-Syir'ah*, 3(2).
- Mowen, J. C., & Minor, M. (2002). *Perilaku Konsumen*. Jakarta: Erlangga.
- Okereke, J. N., Udebuani, A. C., Ezeji, E. U., Obasi, K. O., & Nnoli, M. C. (2015). Possible Health Implications Associated with Cosmetics: A Review. *Science Journal of Public Health*, *3*(5–1), 58–63. https://doi.org/10.11648/j.sjph.s.2015030501.21
- Rezai, G., Mohamed, Z., & Nasir Shamsudin, M. (2012). Non-Muslim consumers' understanding of Halal

Yusuf, Komaladewi & Sudama / The Importance of Halal Product Label

- principles in Malaysia. *Journal of Islamic Marketing*, 3(1), 35–46.
- Romle, A. R., Mohd Udin, M., Seman, A., Hamimah, N., Sabu, M. A., Samsudin, M. F., & Mostapha, N. H. (2016). The linked of attitude, subjective norms, trust, knowledge and intention to use halal cosmetic products among students: a case of public university in Malaysia. *International Journal of Administration and Governance*, 2(2), 15–20.
- Schiffman, L., & Kanuk, L. (2010). *Consumer Behavior, 10th Edition*. Pearson.
- Suadi. (2016). Pentingnya Label Halal pada Produk. Retrieved from http:// www.medanbisnisdaily.com/news/ read/2016/10/31/265213/pentingnya -label-halal-pada-produk/
- Sukesti, F., & Mahdukh, B. (2014). The influence halal label and personal religiousity on purchase decision on food products in Indonesia. *International Journal of Business, Economics and Law*, 4(1), 150–153.
- Terano, R., & Mohamed, Z. (2017).

 Malaysian Muslim Consumers'
 Confidence in Purchasing Japanese
 Food Products in Selangor. *Japanese Journal of Agricultural Economics*, 19, 43–
 47. https://doi.org/10.18480/
 ijae.19.0_43

- Upamannyu, N. K., Gulati, C., Chack, A., & Kaur, G. (2015). The effect of customer trust on customer loyalty and repurchase intention: the moderating influence of perceived csr. International Journal of Research in IT, Management and Engineering, 5(4), 1–31.
- Vargas-Sanchéz, A., & Perano, M. (2018).

 Halal Tourism through the Lens of Generation Z in a Muslim Majority Country: Implications on Tourist Services. *International Journal of Business and Management*. https://doi.org/10.5539/ijbm.v13n9p36
- Wong, D. (2017). Pengaruh Ability, Benevolence Dan Integrity Terhadap Trust, Serta Implikasinya Terhadap Partisipasi Pelanggan E-Commerce: Studi Kasus Pada Pelanggan E-Commerce Di UBM. Jurnal Riset Manajemen Dan Bisnis (JRMB), 2(2), 155–168.